









Survey Results Summary

Findings from survey of parents and guardians of individuals on Autism Spectrum in McLean County (IL) about autism and housing needs –

Conducted April 2020 by ISU Stevenson Center graduate students

1

Survey Takeaways

- 90% of families are currently not seeking housing
- Only 5 families are on housing assistance waitlist with time on waitlist ranging from less than 1 year to 10 or more years
- Half of families receive some form of financial assistance
- Most needed types of services concern healthcare, transportation, community, and safety
- Largest housing needs are avoiding noises, keeping a strict schedule, and socializing with neighbors
- Largest worry of parents is when they become old, infirmed or pass on

2

Survey Participants

Survey Respondents:

69

)

Son/daughter with ASD: 84

62

22

Age of those with ASD:

• 16 yrs & under: 45

• 17 - 21 yrs: 15

• 22 - 34 yrs: 21

• 35 - 54 yrs: 2

• 55 and older: 1

Individuals in family with ASD:

One: 47Two or more: 15

Gender of those with ASD:

• Male:

• Female:

wn

Where people with ASD live:

• With parents or family member: 77

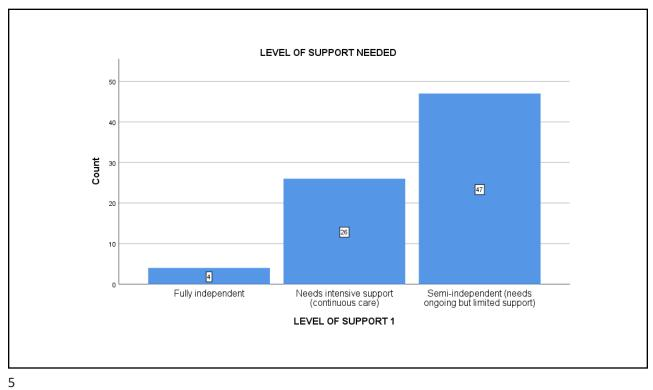
• Independently or Semi-Independently: 6

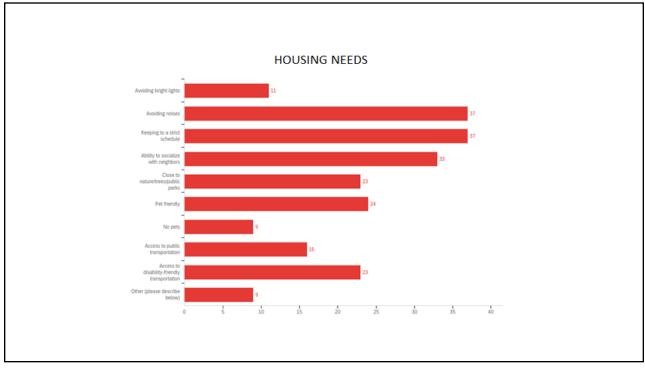
Other (Northern Illinois Academy):

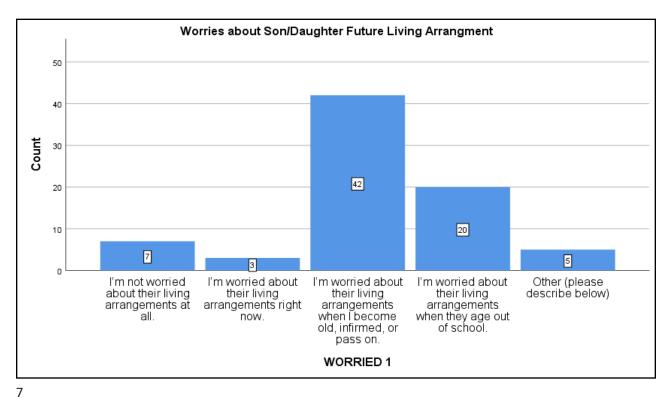
3

Does your son or daughter with ASD receive financial assistance from you or another organization for housing or residential services?

#	Answer	%	Count
1	Yes	49.28%	34
2	No	50.72%	35
	Total	100%	69







On a scale of 1 - 10, how worried are you?

Parents who were worried:

- now reported being an 8 on the worry scale.
- when child ages out of school reported being an 7.75
- when they themselves are old, infirm or pass on reported being an 8.33

Only 7 parents were not worried at all.

Descriptive Statistics

	N	Minimum	Maximum	Mean	Std. Deviation
WORRIED NOW 1_1	3	6	10	8.00	2.000
WORRIED AGE OUT 1_1	20	1	10	7.75	2.613
WORRIED OLD 1_1	42	3	10	8.33	2.008

8